Skip to content

Manuals+

User Manuals Simplified.



PHILIPS Nose Trimmer NT3650 Instruction Manual

Home » Philips » PHILIPS Nose Trimmer NT3650 Instruction Manual

Contents [hide

- 1 Instruction Manual 1.1 PHILIPS Nose Trimmer
- NT3650
- 2 What's in box 3 How to use
- 4 Warranty
- 4.1 File Downloads
- 4.2 References
- 4.3 Related Manuals

Instruction Manual

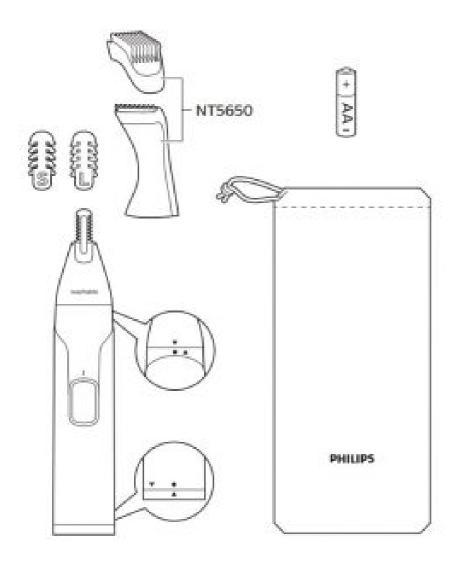




PHILIPS Nose Trimmer NT3650

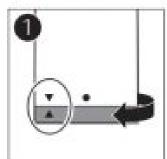
www.philips.com/support

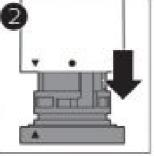
What's in box

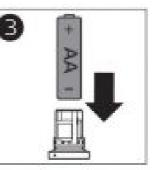


How to use

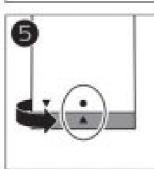






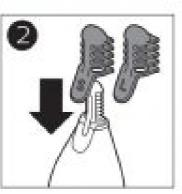


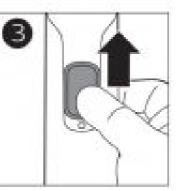




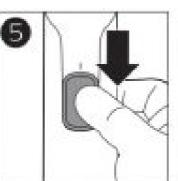


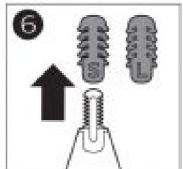






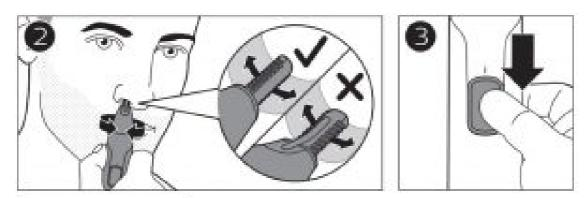











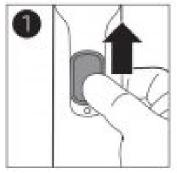




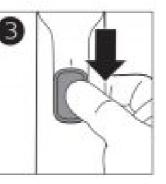




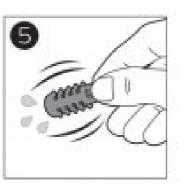




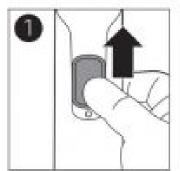




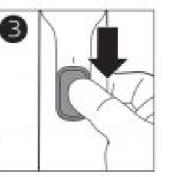


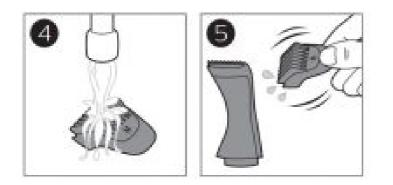





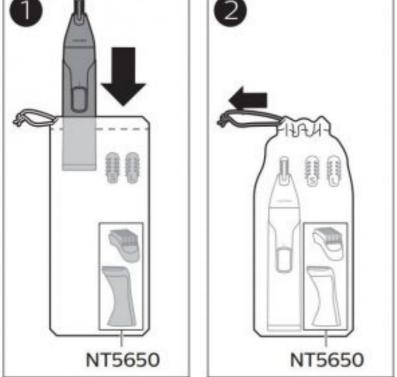












Warranty

Philips Electronics Australia Limited and Philips New Zealand Commercial Limited Warranty against Defects

In this warranty:

We or us means Philips Electronics Australia Limited ACN 008 445 743 or Philips New Zealand Commercial Limited NZBN: 9429041782170, and our contact details are set out at the end of this warranty;

You means the purchaser or the original end-user of the Goods;

Supplier means the authorized distributor or retailer of the Goods that sold you the Goods in Australia or New Zealand; and

Goods means the product or equipment which was accompanied by this warranty and purchased in Australia or New Zealand.

If you require assistance with the operation of the product, its features or specifications please call the Philips Consumer Care Centre on 1300 363 391 in Australia or 0800 658 224 in New Zealand.

Australia: Our Goods come with guarantees that cannot be excluded under the Australian Consumer Law. You are entitled to a replacement or refund for a major failure and for compensation for any other reasonably foreseeable loss or damage.

You are also entitled to have the Goods repaired or replaced if the goods fail to be of acceptable quality and the failure does not amount to a major failure.

This is not a complete statement of your legal rights as a consumer.

New Zealand: Our Goods come with guarantees that cannot be excluded under the Consumer Guarantees Act 1993. This guarantee applies in addition to the conditions and guarantees implied by that legislation.

Additional Warranty:

In addition to the rights and remedies that you have under the Australian Consumer Law, Consumer Guarantees Act of New Zealand or any other applicable law, we provide the following warranty against defects:

- 1. If, during the first 2 years from their date of purchase from the Supplier (Warranty Period), the Goods prove defective by reason of improper workmanship or materials and none of your statutory rights or remedies apply, we will repair or replace the Goods without charge.
- 2. We do not have to repair or replace the Goods under this Additional Warranty if the Goods have been used for a commercial purpose; misused, improperly or inappropriately installed, operated or repaired; abused; damaged; or not maintained in accordance with the manufacturer's instructions.
- 3. Even when we do not have to repair or replace the Goods, we may decide to do so anyway. In some cases, we may decide to substitute the Goods with a similar alternative product of our choosing. All such decisions are at our absolute discretion.
- 4. All such repaired, replaced or substituted Goods continue to receive the benefit of this Additional Warranty for the time remaining on the original Warranty Period.
- 5. This Additional Warranty is limited to repair, replacement or substitution only. As far as the law permits, we will not be liable for any loss or damage caused to property or persons arising from any cause whatsoever.
- 6. In order to claim under this Additional Warranty you must telephone us on 1300 363 391 in Australia or 0800 658 224 in New Zealand within the Warranty Period. You will be asked for details of the Goods, a description of the defect and your personal details. Upon accepting your claim, we shall assist you with either returning the Goods to the Supplier for replacement or to the most convenient Philips Authorised Service Centre for your Goods to be repaired. In some case we may require that you return to the Goods to us (at the address below) for repair, replacement or substitution.

– All returned Goods must be accompanied by satisfactory proof of purchase which clearly indicates the name and address of the Supplier, the date and place of purchase and identifies product. It is best to provide a legible and unmodified receipt or sales invoice.

- You must bear any expense for return of the Goods or otherwise associated with making your claim under this Additional Warranty.

7. This warranty is only valid and enforceable in Australia and New Zealand.

Contact us or the place of purchase for further details.

Philips Electronics Australia Limited 65 Epping Road North Ryde SYDNEY NSW 2113 Consumer Care: 1300 363 391 Website: <u>www.philips.com/support</u>

Philips New Zealand Commercial Limited

Level 3, 123 Carlton Gore Road Newmarket AUCKLAND 1023 Consumer Care: 0800 658 224 Website: www.philips.com/support

© 2020 Koninklijke Philips N.V. All rights reserved 4222.002.9254.5 (6/3/2020)





>75 % recycled paper >75 % papier recyclé

File Downloads



Instruction Manual Download [optimized] Nose Trimmer NT3650, NT5650 Download

References

Support location selector

Related Manuals

- 1. Sharper Image Nose and Ear Hair Trimmer Instruction Manual USER MANUAL Thank you for purchasing the Sharper Image Nose...
- 2. PHILIPS Steam Generator Iron Instruction Manual PHILIPS Steam Generator Iron Introduction Congratulations on your purchase and...
- 3. Philips E-line Monitor Instruction Manual 241B8/271E1/272E1/275E1/278E1 Philips E-line Monitor Instruction Manual 241B8/271E1/272E1/275E1/278E1 Optimized PDF Philips...
- 4. anko All In One Trimmer Instruction Manual anko All In One Trimmer Instruction Manual Safety Instructions To...
- 5. ECG Beard Trimmer Instruction Manual Instruction Manual ECG Beard Trimmer (ZH 1321) Always read...
- 6. Philips Blender User Manual HR3651, HR3652 HR3653, HR3655 HR3656, HR3657 HR3658, HR3662 HR3663, HR3664...